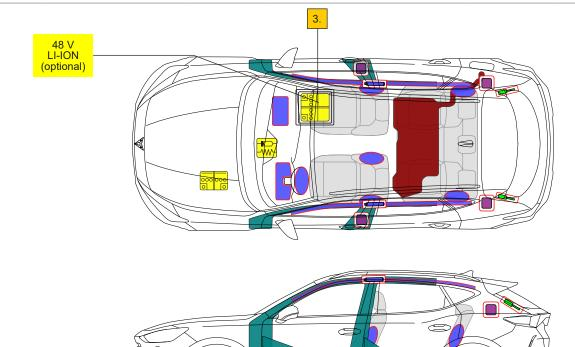


# CUPRA FORMENTOR

5 doors / 5 seats / SUV From 2024







**Note:** The illustration shows the maximum possible equipment.

	Airbag	Stored gas inflator		Seat belt pretensioner	SRS control unit	Fuel tank content gasoline
4	Gas strut / Preloaded spring	High strength zone	000 000	Battery low voltage	Zone requiring special atten- tion	

Brand	Туре	Launch year	Internal reference	Creation date	Output	Version no.	Page
CUPRA	FORMENTOR	2024	VSS-KMP1C50	26/04/2024	23/07/2024	1	1/3



# **CUPRA FORMENTOR**

5 doors / 5 seats / SUV From 2024



# 1. Identification / recognition

#### Logo





The logo may not be present

## 2. Immobilisation / stabilisation / lifting


#### Immobilize the vehicle

- 1. Engage the electric parking brake.
- 2. Switch off the ignition (see chapter 3).
- 3. Secure the vehicle to prevent it from moving.





### **Suitable lifting points**



# 3. Disable direct hazards / safety regulations

## Switch off ignition

Multifunction steering wheel:



Center console:



Press the START - ENGINE - STOP button, located (depending on model) on the multifunction steering wheel or on the center console, without pressing the brake pedal.



Keep the vehicle key and/or smartphone app further than 5 m away from the vehicle.

#### Disconnecting the 12-volt battery





- 1. Locate the 12 V battery located on the left side of the engine compartment.
- 2. Disconnect the negative terminal of the battery from the onboard network.

#### Disconnecting the 48-volt battery



LI-ION

- Move the passenger seat backward.
- 2. Remove the protective cover of the 48V battery.
- 3. Disconnect all connectors.





In the event of an accident in which the airbag is deployed, the 48-volt vehicle electrical system is automatically deactivated immediately after detecting the airbag deployment.

Brand	Type	Launch year	Internal reference	Creation date	Output	Version no.	Page
CUPRA	FORMENTOR	2024	VSS-KMP1C50	26/04/2024	23/07/2024	1	2/3

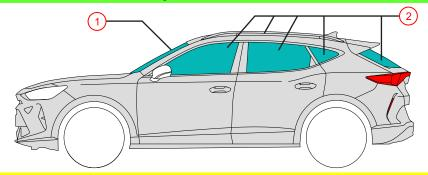


# **CUPRA FORMENTOR**

5 doors / 5 seats / SUV From 2024



# 4. Access to the occupants



#### Glass types:

- (1) Laminated safety glass
- 2 Tempered glass

# 5. Stored energy / liquids / gases / solids









Max. 55 L











12 V











48 V Lithium-Ion Optional

## 6. In case of fire











Lithium-ion batteries can self-ignite or reignite after extinguishing the fire! Wear appropriate protective equipment!



## 7. In case of submersion

After rescuing the vehicle the water, drain the water. Wear appropriate protective equipment!

### 8. Towing / transportation / storage

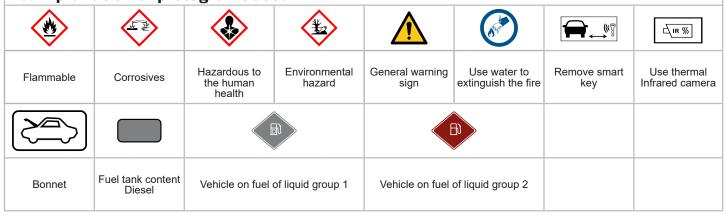






Do not tow a vehicle that has been involved in an accident on its drive axles.

## 10. Explanation of pictograms used



Brand	Type	Launch year	Internal reference	Creation date	Output	Version no.	Page
CUPRA	FORMENTOR	2024	VSS-KMP1C50	26/04/2024	23/07/2024	1	3/3